



Strong leveller-systems for precise grip adjustment







# MT LEVELLERS

DESCRIPTION

All of our MovieTech products are designed to precisely meet the demanding requirements of each shooting as well as to withstand the rough conditions of the daily work on set.

The broad variety of leveller-systems offer the ideal solution to fast and easy levelling of your camera.

The MT 3-Way-Levellers are available in two different versions – a standard and a XL version. Each version can be equipped with different mounting-plates (Mitchell- or Euro-mount)

The MT 4-Way-Leveller set offers a boundless variety of mounting-plates. With this flexible system, there are no surprises on the set!











THREE MODELS TO COVER APPLICATION







Ø55

Ø280

# 3 Way Leveller (standard)

THE THREE WAY LEVELLER FOR THE DAILY USE ON SET



- 22,5° angle of inclination (outstandingly high)
- Load capacity of up to 200 kg
- 2900 Gramm (6,39 lbs) gross weight
- Re-adjustment of joints (almost no wear off parts)
- Fine thread (leveling by hand with heavy load possible)
- Fitted for top and upside down assembly
- Allows overhead work

The new 3-Way-Leveller operates with a fine thread, which allows an exact positioning of the angle of inclination. The 22,5° angle of inclination with is outstandingly big, which shows as a big advantage in rough terrain. The 2900g / 6,94 lbs. light leveler is mainly made out of weight-saving aluminum. The joints are backlash-free and can be re-adjusted. Different versions with Euro- or Mitchell-mount are available. For example: The leveler mounted on a Magnum Dolly can also be easily used for overhead work based on the tight fit processing.





## 3 Way Leveller (standard)

### VERSIONS AND ACCESSORIES

SECOND BUBBLE LEVEL FOR OVERHEAD WORK



### 3-Way Leveller Euro to Mitchell

Item No: 2202-0



Accessories:



Item No. 2026-0

Adapter from Mitchell on Euromount (with short bolt)





# 3 Way Leveller XL

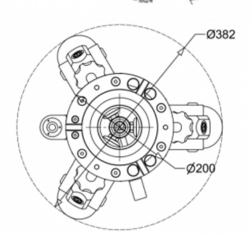
THE THREE WAY LEVELLER WHEN HEAVY EQUIPMENT IS USED

### **VERY SOLID DESIGN!**

- 25 ° angle of inclination
- Load capacity of up to 750 kg
- 9200 g (Lightweight aluminum for the most part)
- Re-adjustment of the joints (hardly any wear off parts)
- Fine threads (leveling manually for high load)
- Overhead work possible (new suspension)

The new three-way leveling unit "XL" is designed to withstand even the toughest conditions on set and to carry loads as high as 750 kg.

Fine threads enable very precise positioning of the tilt angle (up to 25°). It weighs approx. 9200g and is mostly made of aluminum, the bearings are free of play and can be readjusted as required. Different versions with Euro- or Mitchell-mount are available. Also usable for overhead work due to the optimal form fit.



078

variabel





# 3 Way Leveller XL

**VERSIONS AND ACCESSORIES** 

### Version 1 - Mitchell mount:

Version 2 - Euro mount:



3-Way Leveller XL **Mitchell to Mitchell** 

Item No: 2203-1







Item No. 2026-0

Adapter from Mitchell on Euromount (with short bolt)



Various adapter plates for different crane types are available





3-Way Leveller XL **Euro to Mitchell** 



Item No: 2203-2





# 4 Way Leveller System

-

**BE READY FOR ANY APPLICATION** 

### PERFECT LEVELLING IN EVERY SITUATION!



- 7° inclination angle
- 5900g only
- Fine threads
- Overhead work possible (new suspension)
- Various adapter plates for any application

#### No more surprises on the set!

The flexible system with optional connection plates can be exchanged via bayonet system and covers every field of application!

The base is a gimbal which can be equipped with various top and bottom plates (Euro and Mitchell-mount)!

#### Changing the plates only takes a few seconds.

This is thanks to the practical bayonet closures. The new 4-way levellers are play-free and very robust – ideal for the tough requirements on the set.

Each set-up can be supplemented with additional adapter plates in a short time.


Fine threads allow very precise positioning of the tilt angle.

The 5900 gram lightweight 4-way levellers are **mainly made of aluminum**, **loaded parts are made of high-performance steel**.





# 4 Way Leveller System







# 4 Way Leveller SET

### **BE READY FOR ANY APPLICATION**

#### **COMPLETE SET !**



### 4-Way Leveller complete SET

Item No: 2250-100SET

- 2250-1000 universal joint
- 2250-1300 Retrofit kit for Mitchell and euro mount
- 2250-2100 Lower section euro mount
- 2250-2200 Euro mount top plate
- 2250-3300 Mitchell base plate M24 (or 1"-14 UNS 2B)
- 2250-3600 Mitchell base plate with cable slot
- 2250-3500 Mitchell top plate
- W1000 hex wrench 8×150
- 2250-100 SET cylinder head bolts
- 2050-1000 MT tool for Mitchell scew

#### Exemplary set-ups:







# 4 Way Leveller

### PRE-CONFIGURED SETS



Item No. 2250-01 Set Top Plate: Euro mount Base Plate: Euro mount



Item No. 2250-04 Set Top Plate: Euro mount Base Plate: Mitchell with cable slot



Item No. 2250-13 Set Top Plate: Mitchell mount Base Plate: Mitchell 1"-14



Item No. 2250-02 Set Top Plate: Euro mount Base Plate: Mitchell M24



Item No. 2250-11 Set Top Plate: Mitchell mount Base Plate: Euro mount Incl. additional spacers



Item No. 2250-14 Set Top Plate: Mitchell mount Base Plate: Mitchell with cable slot



Item No. 2250-03 Set Top Plate: Euro mount Base Plate: Mitchell 1"-14



Item No. 2250-12 Set Top Plate: Mitchell mount Base Plate: Mitchell M24





# 4 Way Leveller

### OFF-SET LEVELLERS AND MORE



Item No. 2250-21 Set Off-set leveller short for Mitchell Top Plate: Euro mount



Item No. 2250-24 Set Off-set leveller short for Mitchell Top Plate: Mitchell mount



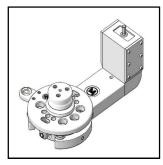
Item No. 2250-22 Set Off-set leveller long for Euro Top Plate: Euro mount



Item No. 2250-25 Set Off-set leveller long for Euro Top Plate: Mitchell mount



Item No. 2080-1200 Magnum Dolly Low Rig Leveller Top Plate: Mitchell mount



Item No. 2080-1250 Magnum Dolly Low Rig Leveller Top Plate: Euro mount



Item No. 2250-23 Set Off-set leveller short for Euro Top Plate: Euro mount



Item No. 2250-26 Set Off-set leveller short for Euro Top Plate: Mitchell mount





# 4 Way Leveller

### TOP- AND BASE PLATES



Item No. 2250-1000 Universal joint <u>Center piece</u>



Item No. 2250-2100 Euro base plate Base-plate



Item No. 2250-3600 Mitchell base plate with cable slot Base-plate



Item No. 2250-3500 Mitchell top plate Top-plate



Item No. 2250-3300 Mitchell base plate M24 Base-plate



Item No. 2050-1000 MT tool for Mitchell screw



Item No. 2250-2200 Euro-mount top plate Top-plate



Item No. 2250-3400 Mitchell base plate 1"-14 UNS-2B Base-plate



Item No. 2250-1300 SET Magnetic spacer- pieces for Euro to Mitchell





# NOTES





# NOTES





### **MOVIE TECH** THE MOVIE TECH FAMILY - MOVIE TECH, ABC PRODUCTS AND MTS



### **Grip-Equipment**

... you can rely on !



WWW.MOVIETECH.DE | INFO@MOVIETECH.DE | +49 (0) 89 436891 3



**Broadcast-Equipment** ... wherever you go !



WWW.ABC-PRODUCTS.DE | INFO@MOVIETECH.DE | +49 (0) 89 436891 3



by MovieTech

### **Studio-Equipment**

... premium lighting suspension !



WWW.MTS-GERMANY.COM | INFO@MTS-GERMANY.COM | +49 (0) 89 436891 3